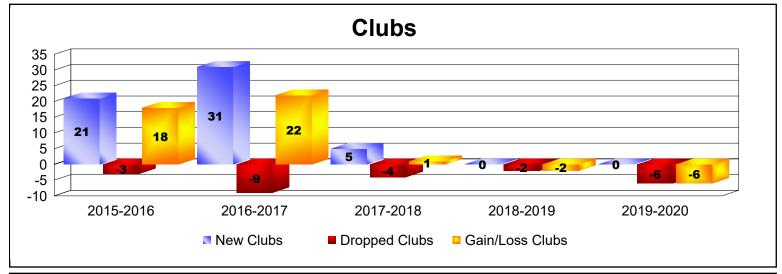
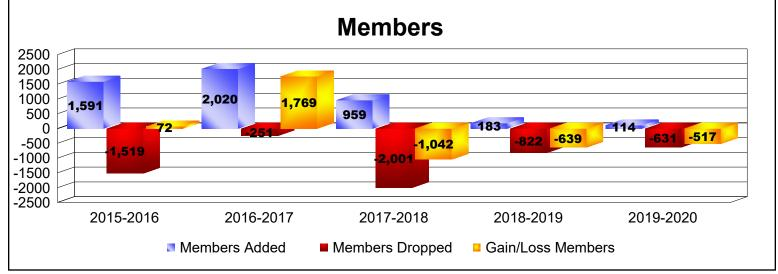
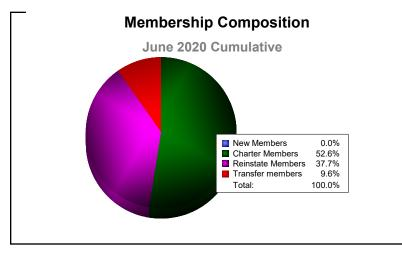
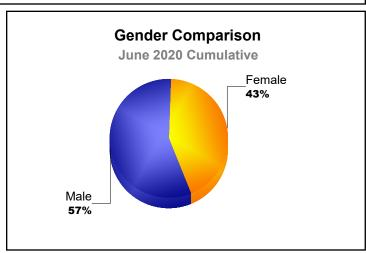
District 386 As of June 2020 Cumulative

Year	New Clubs	Dropped Clubs	Gain/ Loss Clubs	New Members	Charter Members	Reinstate Members	Transfer Members	Total Member Added	Total Members Dropped	Gain/ Loss Members
2015-2016	21	-3	18	787	751	25	28	1591	-1519	72
2016-2017	31	-9	22	897	1062	40	21	2020	-251	1769
2017-2018	5	-4	1	619	252	63	25	959	-2001	-1042
2018-2019	0	-2	-2	128	31	3	21	183	-822	-639
2019-2020	0	-6	-6	0	60	43	11	114	-631	-517
Average	11	-5	7	486	431	35	21	973	-1045	-71









MBR0065 Page 1 of 1 7/7/2020 3:45:26AM